

# City of Fort Wayne 2021 Civil City Budget

Mayor Tom Henry

September 22, 2020

## Mayor Henry Leading During a Pandemic



- Fiscal discipline and vigilance
- Balanced budget
- Continuing to serve the public without interruptions of essential services
- Making meaningful investments while setting aside funds to be prepared for future challenges
- Maintaining a strong fiscal position

# 2021 Budget Highlights



- Commitment to Public Safety
  - ✓ 480 officers patrolling streets Police Department
  - ✓ 36 new recruits Fire Department
  - ✓ 100 body cameras Police Department
  - ✓ 2 new fire engines Fire Department
- Neighborhood Infrastructure Projects, includes bridges
  - ✓ \$25.2 million
- Sidewalks and Alleys
  - ✓ \$2.5 million
- Projects in City Parks
  - ✓ \$3 million in Parks capital maintenance

### What are we hearing?

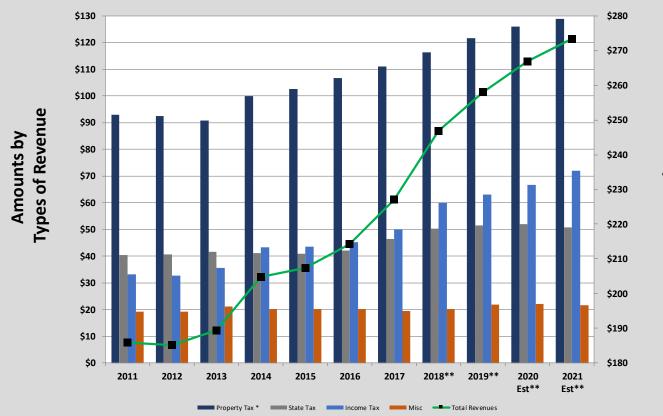


#### 2020 Recognitions

- 2020 PNC Community of the Year Award (Indiana Chamber of Commerce)
- 8<sup>th</sup> best run city in the U.S. by WalletHub
- 5<sup>th</sup> lowest cost of living in the county and 1<sup>st</sup> in Indiana (Niche)
- RealtyHop ranked Fort Wayne as the 3<sup>rd</sup> most affordable city in the country for June 2020
- Top 50 cities in the nation for combined job opportunity, cost of living and income potential for recent college graduates (Interest.com)

#### City Revenue Analysis (in millions)





\*Property Tax Levy Net of Circuit Breaker \*\*Additional Local Income Tax – Economic Development included **Total City Revenue** 

#### Local Income Tax (LIT) – Economic Development Distribution to City (formerly CEDIT)

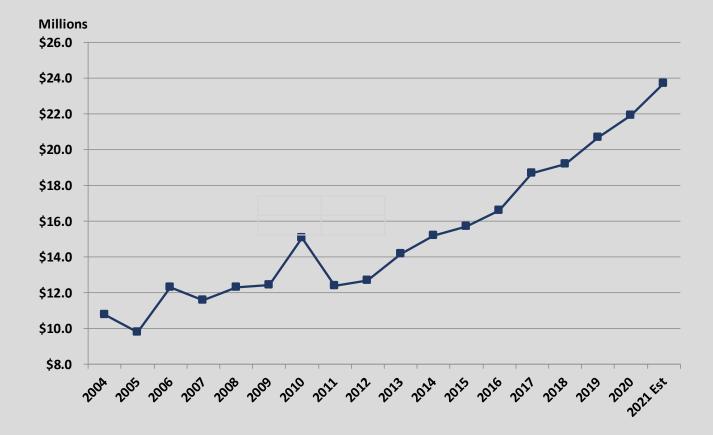


Millions \$43.0 \$41.0 \$39.0 \$37.0 \$35.0 \$33.0 \$31.0 \$29.0 \$27.0 \$25.0 \$23.0 \$21.0 \$19.0 \$17.0 \$15.0 2013 2010 2014 2005 2006 2011 2012 2015 2016 2017 2018\* 2019\* 2020\* 2020 test

\*Additional Local Income Tax – Economic Development included

#### Local Income Tax (LIT) – Certified Shares Distribution to City (formerly COIT)





### PT Supported Balanced Budget including PS LOIT (in millions)

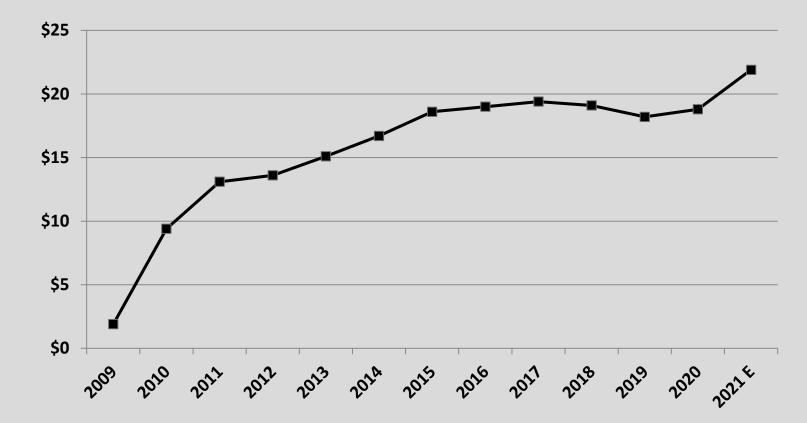


Revenue:	
Property Tax	150.8
*Circuit Breaker (est.)	(21.9)
Public Safety LOIT	6.7
COIT	20.4
Miscellaneous	33.3
Total Revenue	\$ 189.3
Expenses:	
Payroll	138.2
Supplies	7.2
Services	32.4
Capital	0.6
Capital Infrastructure and Parks	<u> </u>
Total Expenses	\$ 186.7
Increase in Cash	\$ 2.6

\*Circuit Breaker amount is unknown until March-April, 2021

# Circuit Breaker Effect (in millions)





Property tax relief and revenue loss to City estimated to be \$204.7 million since property tax caps became law.

#### Submitted Budget Summary (in millions) Property Tax Supported Funds w/PS LOIT



2020 Revised Budget		\$	182.4
Public Safety:	3% Increase		1.30
	Master Lease		1.20
	Body Cameras		0.30
	Additional Headcount		.15
	Total Public Safety	\$	2.95
Non-Public Safety:	3% Increase		.70
	Infrastructure for Body Cameras		.50
	Additional Headcount		.15
	Total Non-Public Safety	<u>\$</u>	1.35
	Total Change in Budget	<u>\$</u>	4.30
2021 Submitted Budget		\$	186.7

#### Infrastructure Investment (in millions)



Funding Source	Proposed <u>2021</u>	Revised <u>2020</u>	Budgeted <u>2020</u>	Revised <u>2019</u>
General Fund-PT	2.0	2.0	2.0	-
LIT-ED	5.0	4.9	7.9	7.9
LIT-EDNR	2.5	2.0	5.0	6.5
CCDF (Cumulative Capital Development)	3.3	3.3	3.3	2.8
MVH	6.3	6.9	7.0	8.0
Municipal Wheel/Surtax	5.1	5.1	5.1	5.1
INDOT Matching	.5	1.0	1.0	.5
LR&S	3.0	3.1	2.0	1.2
*Total Infrastructure Investment	\$27.7	\$28.3	\$33.3	\$32.0

\*Infrastructure investment includes streets, roads, sidewalks, alleys and bridges

## Salary Analysis

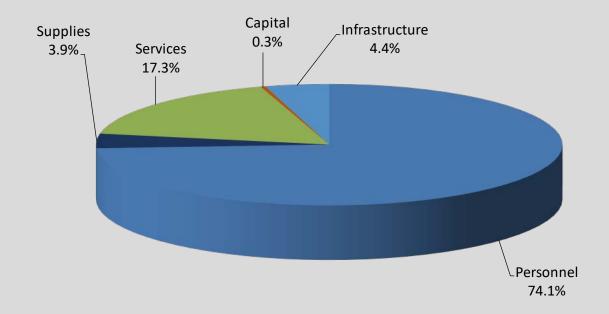


		City of Fort Wayne COLA
Year	Regional Survey**	Increase
2010	-	1.0%
2011	-	1.0%
2012	-	0.0%
2013	2.2%	2.0%
2014	1.8%	2.0%
2015	2.2%	2.0%
2016	2.4%	2.0%
2017	2.8%	2.0%
2018	3.1%	2.0%
2019	3.4%	3.0%
2020	3.1 %	3.0%
2021	3.6%	3.0%*

\*Council has approved 3% for FOP contract for 2021; therefore, Administration is proposing 3% for all. \*\*Provided by Waggoner, Irwin, Scheele

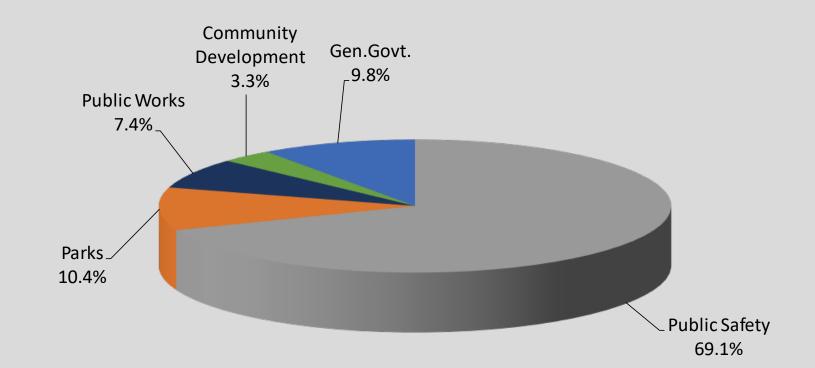
# 2021 Property Tax/PS LOIT Expenses by Series





# 2021 Property Tax/PS LOIT Expenses by Division including Infrastructure





## **Fiscal Notes**



- Assessed Value growth 8 years in a row
- Fire and Police at full TARGET staffing
- Levy growth of 4.2%
- Streets & Roads spending of \$23.8 million
- Sidewalks & Alleys spending of \$2.5 million
- Bridge spending of \$1.4 million
- Parks capital work funded @ \$3.0 million
- <u>Challenges</u>: Revenue reductions in gasoline and vehicle excise taxes; Income taxes projected to decrease in 2022
- City maintains a strong financial position to help prepare for future revenue loss stemming from Covid-19



## Questions?