

## City of Fort Wayne 2024 Civil City Budget

Mayor Tom Henry

*September 26, 2023* 

# Fort Wayne Under Mayor Henry's Leadership



- Revitalized downtown and strong neighborhoods
- Positive momentum/investments in Fort Wayne
- Balanced Budgets with healthy cash reserves
- Job growth and economic development opportunities
- Quality of life leader with an emphasis on public safety, neighborhood infrastructure and parks
- Focus on quality of life with vibrant public spaces and culture
- Working collaboratively with City Council, residents, neighborhoods and businesses to help make Fort Wayne the best city possible to live, work and play.

### 2024 Budget Highlights



- Commitment to Public Safety
  - ✓ 500 officers patrolling streets Police Department
  - ✓ Expansion of the drone as first responder program Police Department
  - ✓ Purchase of new hand-held radios Police Department
  - ✓ 96<sup>th</sup> recruit class Fire Department
  - ✓ 5 new fire engines Fire Department
- Neighborhood Infrastructure Projects, includes bridges
  - ✓ \$33.2 million
- Trails
  - ✓ \$2.1 million
- Sidewalks and Alleys
  - ✓ \$9.3 million
- Projects in City Parks
  - ✓ \$3 million in Parks capital maintenance

#### What are we hearing?

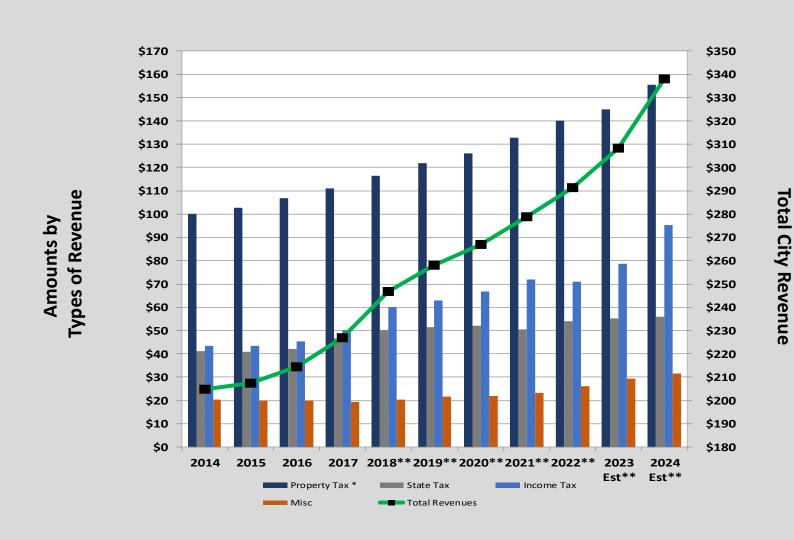


#### **2023 Recognitions**

- 5<sup>th</sup> most affordable city in the country by U.S. News & World Report
- 7<sup>th</sup> best run city in the country by WalletHub
- 4<sup>th</sup> best city in the country for most affordable housing\job openings by Go Banking Rates
- 3<sup>rd</sup> top hidden gem in the country for homeownership by Lending Tree
- 2<sup>nd</sup> top emerging housing market in the country by the Wall Street Journal
- 7<sup>th</sup> lowest cost of living city in the country by Niche
- 15<sup>th</sup> best place to retire in the country by U.S. News & World Report
- 33<sup>rd</sup> best place to live in the country by U.S. News & World Report

#### City Revenue Analysis (in millions)



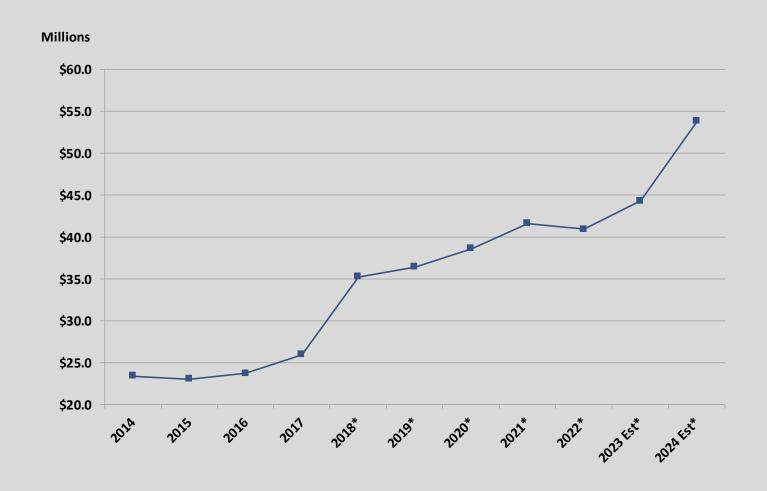


<sup>\*</sup>Property Tax Levy Net of Circuit Breaker

<sup>\*\*</sup>Additional Local Income Tax – Economic Development included

## Local Income Tax (LIT) – Economic Development Distribution to City (formerly CEDIT)



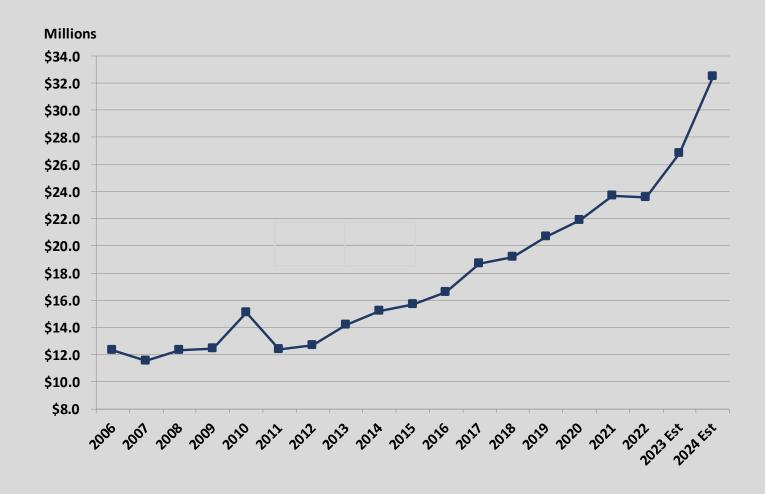


Amounts do NOT include any supplemental distributions

<sup>\*</sup>Additional Local Income Tax – Economic Development included

#### Local Income Tax (LIT) – Certified Shares Distribution to City (formerly COIT)





Amounts do NOT include any supplemental distributions

#### PT Supported Balanced Budget



#### including LIT — Public Safety (in millions)

Revenue:	
Property Tax	172.8
*Circuit Breaker (est.)	(16.6)
LIT - Public Safety	8.9
LIT – Certified Shares	32.5
Miscellaneous	<u>37.7</u>
Total Revenue	\$ 235.3
Expenses:	
Payroll	165.7
Supplies	10.0
Services	50.2
Capital	0.9
Capital Infrastructure and Parks	8.3
Total Expenses	\$ 235.1
Increase in Cash	\$ 0.2

#### Submitted Budget Summary (in millions)

#### Property Tax Supported Funds w/LIT – Public Safety



2023 Revised Budget	\$	219.6
Public Safety: 5% Increase		5.0
4% Increase for Civilians		0.5
Police Additional Headcount from Grants		0.4
Animal Control Additional Headcount from Commission		0.2
Safety Officers Pension % Incr/Pension Base Increase		0.8
Compensation Study		0.7
Liability Insurance		0.6
Target Costs		0.4
Total Public Safety	\$	8.6
Non-Public Safety: 4% Increase		1.0
Infrastructure		2.0
Compensation Study		1.6
Transfers from MVH		2.3
Total Non-Public Safety	\$	6.9
Total Change in Budget	\$	<u> 15.5</u>
2024 Submitted Budget	\$	235.1

#### PW Infrastructure Investment (in millions)



<u>Funding Source</u>	Submitted 2024	Budgeted 2023	Revised <u>2022</u>	Budgeted 2022
General Fund-PT	2.0	-	2.0	2.0
LIT-ED	18.2	16.9	13.3	13.3
LIT-EDNR	7.0	5.0	6.0	6.0
CCDF (Cumulative Capital Development)	3.3	3.3	3.3	3.3
MVH	7.5	7.5	7.3	6.3
Municipal Wheel/Surtax	5.1	5.1	5.1	5.1
ARPA (American Rescue Plan Act)	-	8.0	-	-
INDOT Matching	.5	.5	.5	.5
LR&S	1.0	2.0	2.0	2.0
*Total Infrastructure Investment	\$44.6	\$48.3	\$39.5	\$38.5

<sup>\*</sup>Infrastructure investment includes streets, roads, trails, sidewalks, alleys and bridges

### Salary Analysis



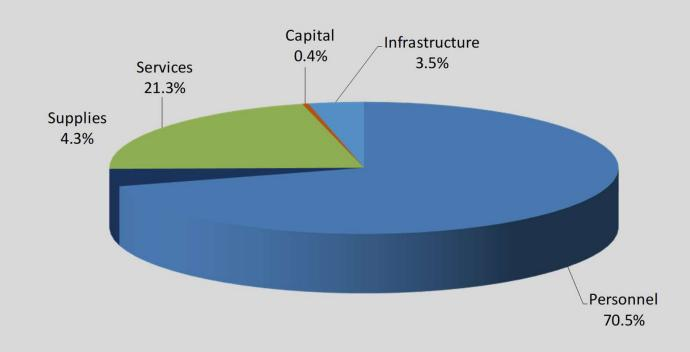
Year	Regional Survey	City of Fort Wayne COLA Increase
2011	-	1.0%
2012	-	0.0%
2013	2.2%	2.0%
2014	1.8%	2.0%
2015	2.2%	2.0%
2016	2.4%	2.0%
2017	2.8%	2.0%
2018	3.1%	2.0%
2019	3.4%	3.0%
2020	3.1%	3.0%
2021	3.6%	3.0%
2022	4.43%	4.0%
2023	7.71%	5.0%
2024	3.70% **	5.0%/4.0%*

<sup>\*</sup>Council has approved 5% for PBA, FOP and IAFF contracts for 2024; therefore, Administration is proposing 4% for non-union employees.

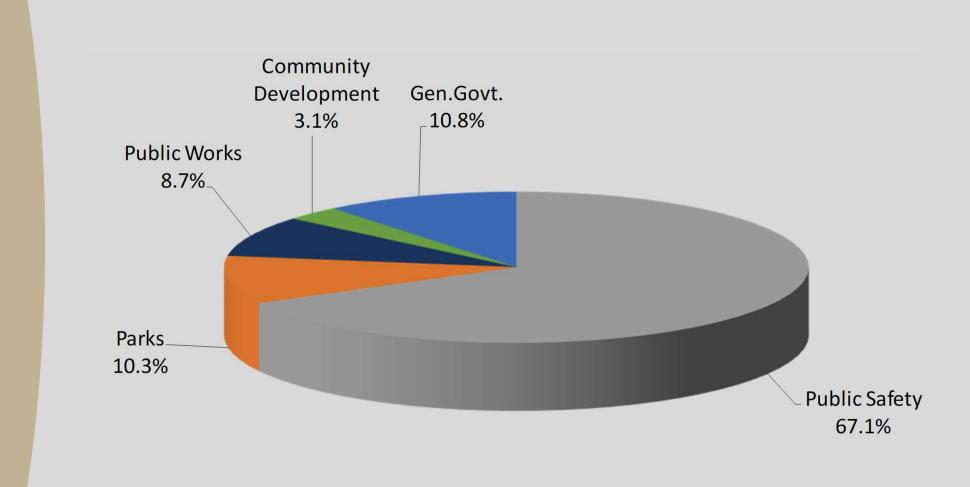
<sup>\*\*</sup>CPI Index for 12 months ending August '23

## 2024 Property Tax/LIT – Public Safety Expenses by Series





## 2024 Property Tax/LIT – Public Safety Expenses by Division including Infrastructure



#### Fiscal Notes



- Assessed Value growth 11 years in a row
- Levy growth of 4% (Restricted by State Legislature Spring '23)
- Income Tax revenue growth 21.3% for 2024
- Interest Income growth of \$4,044,473 for 2024
- Fire and Police at full TARGET staffing
- Streets & Roads spending of \$30.2 million
- Trails funded at \$2.1 million
- Sidewalks & Alleys spending of \$9.3 million
- Bridge spending of \$3.0 million
- Parks capital work funded at \$3.0 million
- City maintains a strong financial position



### Questions?